Bifocal modeling: a framework for combining computer modeling, robotics and real-world sensing

Paulo Blikstein, Uri Wilensky

Center for Connected Learning and Computer-Based Modeling – Northwestern University 2120 Campus Drive – Evanston, IL, USA – 60208 – tel. +1 (847) 491-5666 [paulo, uri]@northwestern.edu

Abstract

Multi-agent modeling has been successfully used in a large number of distinct scientific fields, transforming scientists' practice. Educational researchers have come to realize its potential for learning. Studies have suggested that students are able to understand concepts above their expected grade level after interacting with curricula that employs multi-agent simulation. However, most simulations are 'on-screen', without connection to the physical world. Real-time model validation is challenging with extant modeling platforms. Therefore, we designed a technological platform to enable students to connect computer models and sensors in real time, to validate and refine their models using real-world data. We will focus on both technical and pedagogical aspects, describing pilot studies that suggest a real-to-virtual reciprocity catalyzing further inquiry toward deeper understanding of scientific phenomena.

Objectives and theoretical framework

A powerful path for applying technology to improve education has been to bring the most advanced tools from research labs and adapt them for use in schools. One such well known application is the LOGO computer language, proposed by Seymour Papert (Papert, 1980) almost forty years ago, which encapsulated the most powerful ideas in Computer Science at the time and made them available for children. The same happened to robotics in the late nineties and early 21st century (Eisenberg, 2002; Martin, 1996, 1993; Resnick, 2000, 1991; Sipitakiat, 2000). The introduction of robotics kits such as the LEGO Mindstorms, many new learning opportunities in Engineering and Science were made available for children of all ages, which would be unimaginable just some years before, when robotics was only available in advanced laboratories in engineering schools. Mechanical advantage, gearing, mechanism design, data sensing, control, and feedback are just some examples of the powerful ideas made available to learners.

Multi-agent modeling and simulation (e.g., "Repast", Collier, 2001; "Swarm", Langton & Burkhardt, 1997; "NetLogo", Wilensky, 1999b), too, went through a similar path. Multi-agent methods have been used with great success in fields such as biology, sociology, chemistry, physics, economics, psychology, and engineering (Raabe, Roters, Barlat, & Chen, 2004; Rand & Wilensky, 2006; Thornton & Mark, 2005; Wolfram, 2002). Instead of departing from often very complicated "aggregate" behaviors, scientists started to use massive computation power to simulate systems with thousands of very simple agents, behaving accordingly to simple rules. This approach is dramatically changing scientists' mindsets and practice, enabling theoreticians to assign rules of behavior to computer "agents," whereupon these entities act independently but with awareness to local contingencies, such as the behaviors of other agents. Typical of agent-based models is that the cumulative (aggregate) patterns or behaviors at the macro level are not premeditated or directly actuated by any of the lower-level, micro-elements. For example, flocking birds do not intend to construct an arrow-shaped structure (Figure 1), or molecules in a gas are not aware of the Maxwell-Boltzmann distribution. Rather, each element (agent) follows its local rules, and the overall pattern arises as epiphenomenal to these multiple local behaviors i.e., the overall pattern emerges. In the late eighties and early-nineties, Wilensky & Resnick started to realize that agent-based modeling could have a significant impact on learning (Resnick, 1994; Resnick & Wilensky, 1993; Wilensky, 1999a; Wilensky & Resnick, 1995). Wilensky & Resnick adapted languages and techniques heretofore used only with supercomputers and brought them to classrooms. Powerful ideas such as emergence, selforganization, and randomness were put in the hands (and minds) of children. In the ensuing decade and a half, like computer programming and robotics, ABM too has been translated for use in the educational context. Wilensky and colleagues have produced a large body of research showing the power of this technology for learning (Abrahamson & Wilensky, 2004c, 2005; Blikstein & Wilensky, 2004, 2005, 2006; Levy, 2004; Resnick & Wilensky, 1998; Sengupta & Wilensky, 2005; Stieff, 2003; Wilensky, 1995, 1999a; Wilensky, Hazzard, & Froemke, 1999; Wilensky & Reisman, 2006; Wilensky, 1999c). In the noughts decade, many other researchers have continued this work and have documented learning gains through interaction with curricula developed using multi-agent simulation (Abrahamson & Wilensky, 2004; Charles & d'Apollonia, 2004; Jacobson & Wilensky, 2006; Klopfer, 2003; Wilensky, 2001; Wilensky & Reisman, 2006) For instance, to study the behavior of a chemical reaction, the student would observe and articulate only the behavior of individual molecules — the chemical reaction is construed as emerging from the myriad interactions of these molecular agents. Once the modeler assigns agents his/her local, micro-rules, s/he can set them into motion and watch the overall patterns that emerge.

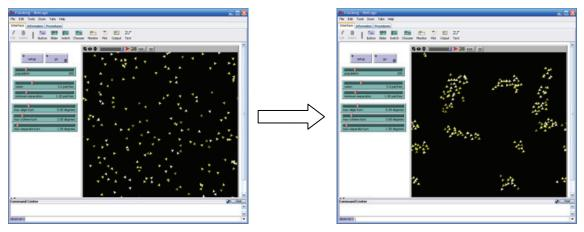


Figure 1: An agent-based model of the flocking behavior of birds.

A necessary step for model-building is finding out the elementary rules within a system. Despite their compartmentalization in the traditional school curriculum, Physics, Chemistry, and Biology are 'out-there in the world', entangled in a complex web of phenomena. Most are invisible to human vision and time scale. Many patterns in nature are too long, too fast or too small for learners to extract and understand their underlying rules and structures. Canonical examples are weather behavior, chemical reactions, housing and traffic patterns, particle physics, and population ecology. Conventional school laboratories are not well equipped to support students in developing hypothesis about the information they gather. For example, a student studying a chemical reaction in a Chemistry laboratory might discern the chemical elements involved and even hypothesize as to the relations between them; however, the investigation cannot go much further. Later, in the classroom, he will learn about equations and theories which bear little resemblance to the phenomenon observed in the laboratory. Needed are tools that provide continuity between observation and model-building, providing the 'missing link' between data-gathering and the construction of theories using computational representations. That is, to make the study of these phenomena accessible to students, we need new technological tools that foreground and unveil the deep structures, in the virtual and physical world.

This paper describes a research agenda which attempts to find the "missing link" between these two last traditions, thus merging robotics/sensing and multi-agent computer simulation. Traditional computer modeling environments do not communicate with the world, and educational robotics aims to construct autonomous devices, with local, limited processing power. Moreover, since multi-agent simulation departs from simple rules to generate complex behaviors, data sensing could potentially be much simpler: instead of complex sensors, students could just detect simple physical interactions between the agents.

The platform we designed enable learners to connect virtual and physical models as to validate, refine, and debug their computer models using real-world data. We will present proof-of-concept models that demonstrate the potential of such approach, as well as the learning benefits of this design framework, as suggested by our two-year user study. As this modeling platform enables seamless integration of the virtual and the physical worlds, permitting modelers to focus simultaneously on their 'on-' and 'off-screen' models, we termed it bifocal modeling.

The technological platform

The typical activity of our pilot studies was for students to build, using the NetLogo (Wilensky, 1999b) modeling-and-simulation environment, a *computer algorithm* of a particular scientific phenomenon, such as heat transfer or gas laws, and a *physical apparatus* equipped with electronic sensors. We developed special software components to link the models in real time through an open-source, low cost analog-to-digital interface – the GoGo Board (Sipitakiat, Blikstein, & Cavallo, 2004). Then, learners would create a computer interface to visualize outcomes side-by-side (Figure 2), comparing their results, and debugging their algorithm until it matches adequately the real-world data.

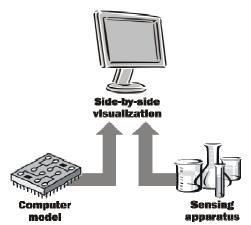


Figure 2 – Basic architecture of a bifocal system

The computer screen becomes a display for two distinct 'models': the computer model, which is a proceduralization, through programming, of equations, text, or other representations of scientific content, and the actual phenomenon, which is discretized by means of sensors and other laboratory apparatus to fit into the scale (temporal and physical) of the computer model (see Figure 3). Because the computer models are carefully constructed to imitate the phenomenon's visual language, the bifocal methodology minimizes interpretive challenges typical of multi-media research. That is, the seen and the hypothesized are displayed such that their perceptual differences are backgrounded and, therefore, their procedural differences are more likely to be revealed. By thus utilizing the power of computation and representation, bifocal modeling constitutes a multi-disciplinary research tool that offloads aspects of both the interpretive and menial burden of scientific practice, freeing cognitive, discursive, and material resources that can thus be allocated toward validation of the hypotheses. The adaptable quality of the NetLogo multi-agent modeling-and-simulation environment enables users to keep calibrating their proceduralized hypotheses until their visualization reaches compelling micro/macro similarity to the real-data, such that there are grounds to assume that the proceduralized model indeed emulates this phenomenon.

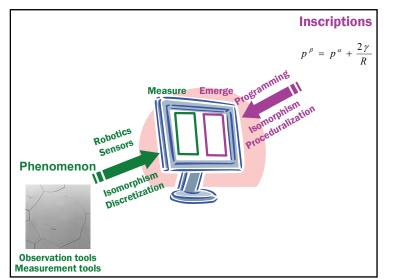


Figure 3 – The Bifocal modeling framework: Inscriptions and the phenomenon meet in the computer screen.

We built proof-of-concept systems for *bifocal* explorations in heat transfer, gas laws, chemical reactions, and Materials Science. Figure 4 (top) shows a model to investigate heat transfer using a multi-agent approach. Each cell in the hexagonal grid is an agent. The physical counterpart is a grid of 19 hexagonal cells and a lid with temperature sensors. Cells are filled with water at different

temperatures. The sensors are connected to the analog-to-digital interface, and the data are fed directly into the computer visualization, where students can compare both results (from the sensors and from their computer model). The second example model (Figure 4, bottom) investigates gas laws using pressure, temperature and volume sensors. As the volume of the syringe changes, the computer model varies accordingly, and students evaluate the match between sensor values and the results supplied by their own algorithms.

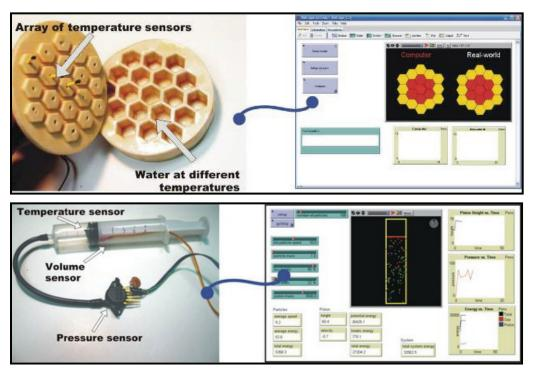


Figure 4. Two proof-of-concept bifocal models: heat transfer and gas laws.

The two models reveal some of the new challenges brought about to modelers by the bifocal framework. The heat transfer model requires the discretization of the physical phenomenon: to be able to map the on-screen agent to sensors, those sensors need to enclose or represent a finite and discrete amount of matter. Spatially, the discretization needs to be geometrically and functionally equivalent to its virtual counterpart. In heat transfer, agents should have radial symmetry, i.e., heat should spread equally in all directions. In a purely virtual model, any shape could be used to represent the agents (circle, square, etc.), even shapes which are not symmetrical – being a virtual 'world', distances and symmetry can be overridden by software. However, in the physical world we cannot afford to use software to fix design problems. Using a circular shape, for example, would result in walls with non-uniform thickness, which would certainly impact heat flow. Therefore, the

only option is the hexagon, a space-filing and radially-symmetric shape. This example illustrates how this 'dialogue' between the real and virtual models will impact both the 'off-screen' construction and the 'on-screen' programming.

The Gas Laws model also reveals some important discretization challenges. In the 'virtual' world, linear, exponential and logarithmic behaviors can be freely converted and transformed. Boundary conditions can be dealt with simple conditional commands. In the world of sensors, however, the constraints are much stiffer. Each type of sensor has its own scale, range and boundary conditions. While pressing the syringe half way, the pressure sensor will sweep its full range. The temperature sensor will typically utilize just 0.5% of its range, while the volume sensor will exhibit a non-linear behavior. Extracting and harmonizing data from all these sources will require a significant effort in terms of software and hardware development from the modeler, and will reveal not only the workings of the natural phenomena being explicitly analyzed (Gas Laws, in this case), but also of all the sensors as physical models themselves. We will see more examples of such issues in Section 4 (Data and Discussion).

User studies: Methods

In three pilot studies conducted in 2005, 2006 and 2007, we compared artifacts generated by undergraduate and graduate students under two distinct conditions. In the first one, students created purely virtual multi-agent models. In the second, students built models with sensors. All students built their models as an assignment in a 'Learning Environments Design' course. In 2005 and 2006, we had 14 participants (two groups of seven). In 2007, we conducted a shorter model-building workshop for undergraduate and graduate students enrolled in a 'Learning Environments Design' course. In this workshop, three students build bifocal models. Video interviews with students were made during the construction of the projects, and a longer individual post-interview took place after final projects were presented. Our data include students' artifacts, field notes and transcriptions of interviews. For most projects described in the next section, the complete model-building activity took approximately two weeks, between the physical and the computer model.

User studies: Data and Discussion

Our data analysis will focus on particular constructs to which students of the second group (physical + virtual models) attended significantly more than the students of the first group. Below,

we summarize the main dimensions along which students exhibited the most significant changes, followed by an example from our observations and interviews.

Motivation, gender barrier, and problem-solving strategies

The process of building robotics, sensor equipped devices was very engaging for all students (for literature on motivations aspects of educational robotics, see Section 1). Students came to school over the weekends to keep working on their projects, and invested long hours in their construction. One surprising observation throughout the work was related to the stereotypical gender barrier regarding mechanical and electrical construction. Especially on the second year of the study, the two groups were led by females, who also took over the soldering tasks and most of the construction. Carol, a 24-year old graduate student in education who had never before touched a soldering iron, reported the experience as 'liberating'. Her father was an electrical engineer himself and told her to never touch electronics or tools, because they were not "for females." Being immersed in an environment in which physical construction was part of a valued intellectual activity (creating computer models) made her experiment with such tools for the first time. Soon, she was leading the group in both the construction and modeling tasks.

But the physical construction was not only engaging and 'liberating', but had cognitive implications. Students belonging to the second group (virtual + physical modeling) attended to phenomenal factors which they would otherwise have overlooked (as they were not mentioned by students in the first group), such as energy loss, reversibility, synchronicity, and precision (see the continuation of this section for more details). Some new problem-solving avenues were also explored: for example, a group designing a sensor-equipped American Sign Language recognition glove (Figure 7, top left) was struggling to write a flexible and reliable code for gesture recognition. They ended up realizing that for such a problem it would be far more efficient to write a program to enable each user to train the system with real-world data from their actual gestures, applying later some statistical filtering to the data. Therefore, instead of writing a complex program to recognize all possible variations of gestures, they designed a much simpler algorithm, made possible due to the availability of physical sensors as 'extensions' of the computer model. In a project for studying earthquake wave patterns (Figure 7, top center and top right), learners analyzed the propagation of multiple waves in a gelatin model they built, which helped them realize many of the errors and limitations of the previously designed wave propagation algorithm. Similar findings were detected in

other groups as well, such as the one that built systems to study tsunami wave propagation (Figure 7, bottom left).

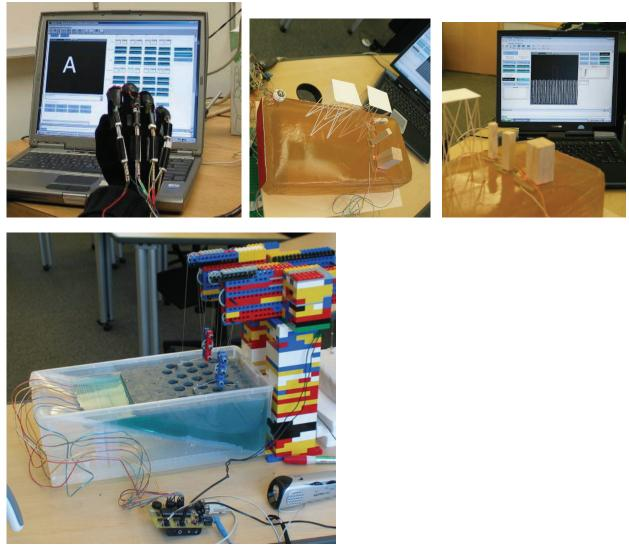


Figure 5. An ASL recognition glove (top), and models for investigating earthquakes waves (middle, on the left, the physical gelatin model, on the right, the computer model), Tsunami wave patterns (bottom left).

Scale

Bob, a student building an acid-base reaction model (Figure 8) started to get interested in calculating the real-world scale of the virtual chemical reaction, which involved only 100 molecules. After several calculations with Avogadro's number, he was startled by the orders of magnitude of difference between what was contained in one drop of water and what the computer model enclosed. This insight completely changed his view on the limitations of the computer model. After

the calculation, he stated that, given the current algorithm and number of molecules in the computer model, no computer in the world would be fast enough to simulate the to-scale speeds of the 100 molecules that were shown in the screen. Alternatively, no computer will be able to simulate what takes place in a real drop of water. This discussion triggered Bob to reflect on modeling itself: do we need to simulate the whole drop of water? If not, how much of it do we need to simulate? If just 100 molecules can mimic what billions do, what are the implications for the work of a scientist?

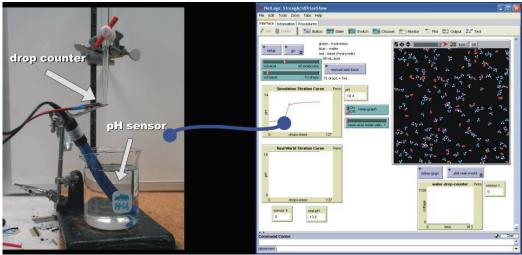


Figure 6 - A model of acid-base reactions

Coefficients, precision

Students of the virtual + physical group were more careful coming up with adjustment coefficients for their models. Carol and Charles, two graduate students in education, took an existing NetLogo model (forest fire spread) and created physical apparatus to incorporated 'real' wind speed to the model. Their built an elaborated anemometer with a perforated cardboard wheel, a light sensor, a flashlight and a Lego fan (wind was generated with a hair dryer). When they started to incorporate the sensor data into the forest fire model, one immediate problem was the conversion of the measured wind speed to the scale of the computer model. Their anemometer measured wind speed in rotations per minute, but the forest fire model contained several hundred virtual trees. The computer model, in the real world, would measure several square miles. Their first step was to conduct complex calculations to convert the rotational speed of their anemometer to linear wind speed. But that was not enough – the actual hair dryer wind speed would hardly move a branch in a real forest. Thus Carol and Charles engaged in the elaborate task of deciding a conversion coefficient to wind speed, as to make it meaningful when applied to a large-scale forest, but being careful not to

step into non-linear regions of air-flow. For example, switching the hair dryer from low to high power would double the resulting air flow – but would doubling the forest fire air speed be physically meaningful? They realized, therefore, that their coefficient might be a *function*, and not simply an arbitrary *number*. In contrast, students of the first group (no sensors), oftentimes resorted to "unexplained" coefficients to make the simulation run faster or accordingly to their previous expectations.




Figure 7 - A forest fire spread model with a wind generator (a hair dryer, left), the mechanism of rotation speed detection with a flashlight and a light sensor (center), and a detail of the rotation detection apparatus (right).

Energy loss

Computer models can easily ignore one fundamental process of physics: energy loss. Onscreen agents can move freely in the virtual world without ever experiencing any friction, unless the modeler decides to include it in the model. When dealing with the physical world, students do have that option: energy loss and friction are a fact of nature they have to deal with. Peter and Ann, who decided to build a model to simulate Newtonian motion, started the project sure that it would be a straightforward task: after all, Newtonian motion is a well known part of physics and its equations are relatively simple. They built the device shown in Figure 8.




Figure 8 – The Newtonian motion apparatus (top), in which a sphere is launched at the top of the ramp by a robotic arm, rolls down the ramp, and eventually stops in the green carpet, and the NetLogo model (bottom)

After some hours trying to match their physical and virtual models, Peter and Ann were frustrated. The conventional Newtonian equations seemed to be insufficient to predict how far the real sphere would travel, compared to the virtual sphere. Upon closer investigation, they started to gather a list of possible causes for the mismatch, most of which are normally overlooked in introductory Physics courses or taught at a much higher level. There was air resistance, irregularities in the green mat, variability in the initial impulse of the robotic arm, slight changes in the inclination of the whole apparatus depending on the floor of the room, discontinuities in the ramp-mat transition, and the path of the sphere movement was never completely rectilinear. The amount of new variables was overwhelming.

The group was startled to realize how much "school" Newtonian physics is just a rough approximation of the actual physical phenomenon, and how important the various sources of energy loss are in a system. Unable to measure and model all possible variables, they decided to group all energy loss sources in one "catch-all" variable. However, differently from the students who did not build physical models, Peter and Ann were extremely aware of the dangers and limitations of this approach. They realized, for example, that some sources of energy loss have quadratic variations on speed, while some are linearly dependent, and others are invariant. The catch-all variable, thus, was their artifact to get the model finished on time, but with the awareness of the complexities of Newtonian motion in the physical world.

Synchronicity/time scales

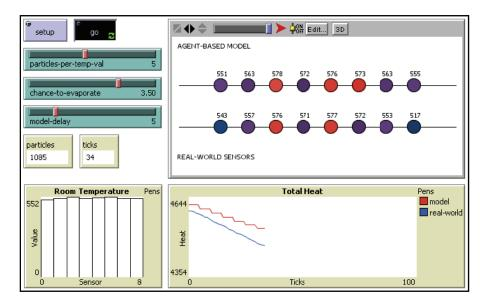
Marcel was inspired by the heat transfer model (see Figure 4) to build his own model to investigate this phenomenon. However, he wanted to test how different metals would behave when heated. Coming in to the project, he harbored two hypotheses about the nature of each of the foci of bifocal modeling. Namely, Marcel supposed that it should be relatively straightforward to build: (a) an artifact that enables the measurement of the target phenomenon; and (b) a computer-based procedure that emulates this phenomenon. Both hypotheses proved incorrect. He relentlessly shifted foci back and forth between the physical and virtual, until he negotiated a common grounds of logical (structure, rationale) and visualization (interface) properties that enabled the bifocaling. As he stated, "By comparing the dynamics of the model and the wire, I iteratively debugged my conceptual model for heat flow."

The unsettling element in Marcel's model, which triggered the frustration of his expectations, was *time*. Upon completing the physical model and connecting it to the computer model, he realized that there was a fundamental (and hard) problem to be addressed: synchronicity. Sensors were sending temperature data twenty or thirty times a second, but the computer was calculating new temperatures for the virtual agents several thousands of times a second. Which "side" should be in control? Should the computer model be slowed down to match the real-world data, or should the sensor data be manipulated by software to fit into the timing scheme of the computer model? Both options have significant implications for modeling, and speak to the modeling endeavor itself. If the computer timing would prevail, the sensor data would be greatly 'stretched', and perhaps become meaningless. In the physical model, the inch that separated two temperature sensors contained billions of atoms. In the computer model, that same distance contained just a couple of agents. The nanosecond events taking place in the real material would have to be somehow converted to the model scale.

Marcel spent a significant part of the workshop thinking about this issue. Being himself a graduate student in education and therefore constantly considering issues of learning, it appeared that the bifocaling experience had impacted his thinking with respect to the meaning of modeling

itself. He had the opportunity to ground in firsthand experience the literature on pedagogy and in particular the epistemology of modeling. The following questions arose that have direct implications for design: What, in fact, is the objective phenomenon that is being modeled? Is it 'what happens when you heat a wire' or is it 'the concept of heat flow?' In traditional textbooks, chapter titles disclose 'what is to be learned,' such that learning is concept-driven, whereas his experience was phenomenon-driven (see Papert, 1996 on the 'project-before-problem' principle). Actually, can one speak of an objective phenomenon at all, or are all phenomena constructed mentally?

In the end, he synchronized his computer model as to be regulated by the physical data, adding a "model-delay" slider to it. He also had to add computer procedures to calibrate the sensors as to take room temperature into consideration, and built various visualization mechanisms to compare the data side-by-side.






Figure 9 – Marcel's computer model, with the side-by-side visualization (top), and the physical model (bottom), with a copper wire hooked to eight temperature sensors at equal distances.

Conclusions and future work

Our data indicates that there are particular concepts which students of the second group were more attentive to: friction/energy loss, precision, scale, time, coefficients, scale conversion, and synchronicity. The *bifocal* approach enabled students to rapidly investigate their hypotheses and observe alternative outcomes, debugging their own models and algorithms. This modeling framework is an appropriated solution for some types of investigation and content, especially when the aforementioned topics (energy loss, etc.) are relevant. Also, as the seen and the hypothesized are displayed simultaneously, their perceptual differences are backgrounded and, therefore, procedural differences are revealed. By using the power of computation and representation, bifocal modeling constitutes a research tool for students which offloads aspects of the interpretive and menial encumbrance of scientific practice, freeing cognitive resources that can be allocated in the direction of validation of the hypotheses.

We are currently planning middle and high school implementations to extend this work to younger students, as well as improving the hardware and software platforms.

References

- Abrahamson, D., & Wilensky, U. (2004). SAMPLER: Collaborative interactive computer-based statistics learning environment. 10th International Congress on Mathematical Education. Copenhagen, July 4 - 11, 2004.
- Abrahamson, D., & Wilensky, U. (2004c). ProbLab: A computer-supported unit in probability and statistics. 28th annual meeting of the International Group for the Psychology of Mathematics Education. Bergen, Norway, July 14-18, 2004.
- Abrahamson, D., & Wilensky, U. (2005). ProbLab goes to school: Design, teaching, and learning of probability with multi-agent interactive computer models. *Fourth Conference of the European Society for Research in Mathematics Education*.
- Blikstein, P., & Wilensky, U. (2004). MaterialSim: An Agent-Based Simulation Toolkit for Learning Materials Science. International Conference on Engineering Education. Gainesville, Florida, USA.
- Blikstein, P., & Wilensky, U. (2005). Less is More: Agent-Based Simulation as a Powerful Learning Tool in Materials Science. IV International Joint Conference on Autonomous Agents and Multiagent Systems (AAMAS 2005). Utrecht, Holland.
- Blikstein, P., & Wilensky, U. (2006). From Inert to Generative Modeling: Two Case Studies of Multiagent-Based Simulation in Undergraduate Engineering Education. Annual Meeting of the American Educational Research Association. San Francisco, CA.
- Charles, E. S., & d'Apollonia, S. T. (2004). Understanding What's Hard in Learning about Complex Systems. *Sixth International Conference of the Learning Sciences* (p. 509). Los Angeles, CA.
- Collier, N. S., D. (2001). Repast. University of Chicago (2001). http://repast.sourceforge.net.
- Eisenberg, M. (2002). Output Devices, Computation, and the Future of Mathematical Crafts. *International Journal of Computers for Mathematical Learning*, 7(1), 1-43.
- Jacobson, M., & Wilensky, U. (2006). Complex systems in education: Scientific and educational importance and implications for the learning sciences. *Journal of the Learning Sciences*, *15*(1), 11-34.
- Klopfer, E. (2003). Technologies to Support the Creation of Complex Systems Models Using StarLogo Software with Students. *Biosystems*, 71, 111-123.
- Langton, C., & Burkhardt, G. (1997). Swarm. Santa Fe: Santa Fe Institute. http://www.swarm.org/release.html.
- Levy, S. T., & Wilensky, Uri. (2004). Making sense of complexity: Patterns in forming causal connections between individual agent behaviors and aggregate group behaviors. *The annual meeting of the American Educational Research Association*. San Diego, CA, April 12 16, 2004.

- Martin, F. (1996). Ideal and Real Systems: A study of notions of control in undergraduates who design robots. In Y. Kafai & M. Resnick (Eds.), *Constructionism in Practice* (pp. 297-332). Mahwah, NJ: Lawrence Erlbaum Associates Inc.
- Martin, F., Resnick, M. (1993). Lego/Logo and electronic bricks: Creating a scienceland for children. In D. L. Ferguson (Ed.), Advanced educational technologies for mathematics and science. Berlin, Heidelberg: Springer-Verlag.
- Papert, S. (1980). *Mindstorms : children, computers, and powerful ideas*. New York: Basic Books.
- Raabe, D., Roters, F., Barlat, F., & Chen, L.-Q. (2004). Continuum scale simulation of engineering materials : fundamentals, microstructures, process applications. Weinheim: Wiley-VCH.
- Rand, W., & Wilensky, U. (2006). Verification and Validation through Replication: A Case Study Using Axelrod and Hammond's Ethnocentrism Model. Annual Conference of the North American Association for Computational Social and Organizational Sciences. South Bend, IN, June 22-23.
- Resnick, M. (1994). Turtles, Termites and Traffic Jams: Explorations in Massively Parallel Microworlds. Cambridge, MA: MIT Press.
- Resnick, M., Berg, R., Eisenberg, M. (2000). Beyond black boxes: Bringing transparency and aesthetics back to scientific investigation. *Journal of the Learning Sciences*, 9(1), 7-30.
- Resnick, M., Ocko, S., Papert, S. (1991). Lego/Logo: Learning through and about design. In I. Harel, Papert, S. (Ed.), *Constructionism*. Norwood, NJ: Ablex.
- Resnick, M., & Wilensky, U. (1993). Beyond the Deterministic, Centralized Mindsets: A New Thinking for New Science. Presentation to the American Educational Research Association. Atlanta, GA.
- Resnick, M., & Wilensky, U. (1998). Diving into Complexity: Developing Probabilistic Decentralized Thinking Through Role-Playing Activities. *Journal of the Learning Sciences*, 7(2), 153-171.
- Sengupta, P., & Wilensky, U. (2005). N.I.E.L.S: An Emergent Multi-Agent Based Modeling Environment for learning Physics. *AAMAS 2005 (ABSHL session)*. Utrecht, Netherlands.
- Sipitakiat, A. (2000). Digital Technology for Conviviality: making the most of learners' energy and imagination. Unpublished MSc. thesis, Massachusetts Institute of Technology, Cambridge.
- Sipitakiat, A., Blikstein, P., & Cavallo, D. P. (2004). GoGo Board: Augmenting Programmable Bricks for Economically Challenged Audiences. *International Conference of the Learning Sciences* (pp. 481-488). Los Angeles, USA.
- Stieff, M., & Wilensky, Uri. (2003). Connected Chemistry Incorporating Interactive Simulations into the Chemistry Classroom. To appear in Journal of Science Education and Technology.
- Thornton, K., & Mark, A. (2005). Current status and outlook of computational materials science education in the US. *Modelling* and Simulation in Materials Science and Engineering, 13(2), R53. <u>http://stacks.iop.org/0965-0393/13/R53</u>
- Wilensky, U. (1995). Learning Probability through Building Computational Models. *Nineteenth International Conference on the Psychology of Mathematics Education*. Recife, Brazil.
- Wilensky, U. (1999a). GasLab-an Extensible Modeling Toolkit for Exploring Micro-and-Macro-Views of Gases. In N. Roberts,
 W. Feurzeig & B. Hunter (Eds.), *Computer Modeling and Simulation in Science Education*. Berlin: Springer Verlag.
- Wilensky, U. (1999b). NetLogo. Evanston, IL: Center for Connected Learning and Computer-Based Modeling. http://ccl.northwestern.edu/netlogo. Retrieved from http://ccl.northwestern.edu/netlogo
- Wilensky, U. (2001). Modeling Nature's Emergent Patterns with Multi-Agent Languages. Eurologo 2001. Linz, Austria.
- Wilensky, U., Hazzard, E., & Froemke, R. (1999). GasLab-an Extensible Modeling Toolkit for Exploring Statistical Mechanics. *The Seventh European Logo Conference*. Sofia, Bulgaria.
- Wilensky, U., & Reisman, K. (2006). Thinking like a Wolf, a Sheep or a Firefly: Learning Biology through Constructing and Testing Computational Theories. Cognition & Instruction, 24(2), 171-209.
- Wilensky, U., & Resnick, M. (1995). New Thinking for New Sciences: Constructionist Approaches for Exploring Complexity. San Francisco, CA.
- Wilensky, U., Stroup, W. (1999c). Learning Through Participatory Simulations: Network-Based Design for Systems Learning in Classrooms. *Computer Supported Collaborative Learning Conference*. Stanford University, California.
- Wolfram, S. (2002). A new kind of science. Champaign, IL: Wolfram Media.